

Check-in will be in **Unit 2**. <u>DO NOT GO TO UNIT 1</u>.

→ Red Squares indicate staircases leading down to the APR


Entrance 1



> A map of Unit 2 lies to the right of entrance 1 which is along Haste Street.



> Entrance 1 lies between the buildings Towle and Cunningham.






> Walk down the first stairwell on your left.

To the right of the stairwell is another helpful map.







- > Walk straight until you see the "Student Center" sign on your right. Open the door and walk in.
- > At the end of the hallway, you will reach the "Recreation Room" on the right.
- > Wait outside this door until check-in begins.

From the Center/Bike Storage Area









- > The bike storage racks are in the center of the courtyard. Walk down the stairs to the left of the racks.
- > There's a helpful map next to the right side of the staircase entrance.







- > Once you're downstairs, enter the "Residential Student Center" to your right.
- > Wait outside the Recreation Room door until check-in begins.

Entrance 2







- > Entrance two is near the buildings Towle and Davidson.
- > Walk down the stairs leading into the courtyard.
- > Walk down another set of stairs to your right.







>Walk straight until you see the "Student Center" sign.

- > At the end of the hallway, you will reach the "Recreation Room."
- > Wait outside this door until check-in begins.